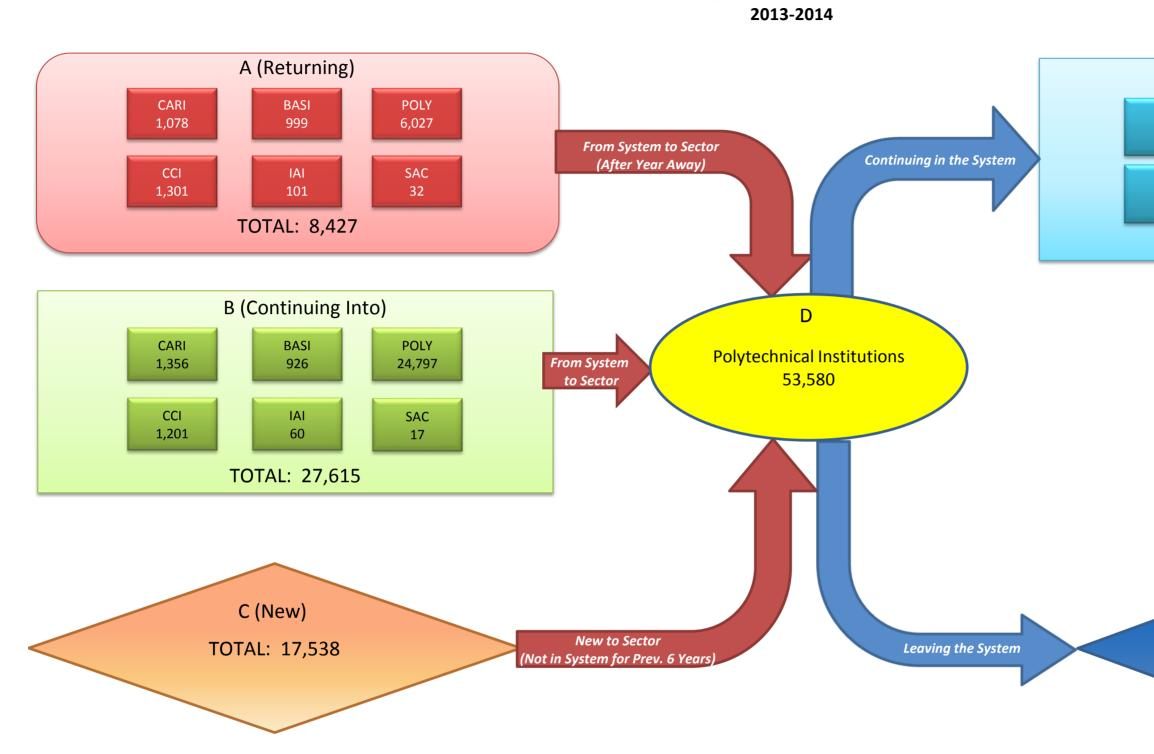
Sector Student Enrolment Flow

This report provides the student enrolment data for public post-secondary institutions by sector for a given academic year and student movement into, within and out of the sector.

Polytechnical Institutions



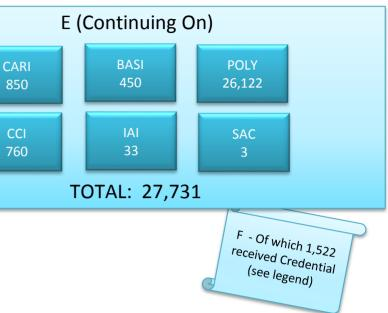
A (Returning)	Students that were not enrolled in 2012-13, but had an enrolment record at some point between 2007 - 2012			
B (Continuing into)	Students that were enrolled in the system in 2012-13			
C (New)	Students that had NO enrolment records in the previous 6 years (New to system)			
D (Student Cohort)	Students enrolled full-time or part-time in the sector in the cohort year (2013-2014)			
E (Continuing On)	Students enrolled in the system for the following year (2014-2015)			
F	Students enrolled in the system for the following year (2014-2015), and received a credential from Polytechnical Institutions in 2013-2014			
G (Leaving)	Students NOT enrolled in the system in the following year (2014-2015)			
Н	Students NOT enrolled in the system for the following year (2014-2015), but received a credential from Polytechnical Institutions in 2013-2014			

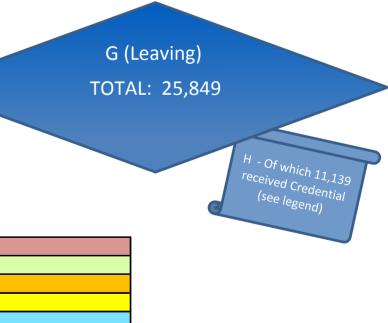
Notes:

1. Values listed in the above diagram represent the number of Unique Students at the level you are looking at; therefore, adding up sector numbers in each category may lead to an inflated value.

This report is sourced from LERS data, which contains enrolment data regarding all ministerially approved programs reported in LERS by publicly funded post-secondary institutions in Alberta's six sectors.
Please refer to the "Student Enrolment Flow by Post-Secondary Institution" tab for the complete names of each sector (i.e., CARI, BASI, etc.) and for the enrolment of individual post-secondary institutions that make up each sector.

4. For additional information about the diagram, please contact Eric Dohei at (780) 644-3185.





Sector Student Enrolment Flow - Breakdown

This report provides the student enrolment data for public post-secondary institutions by sector for a given academic year and student movement into, within and out of the sector.

Polytechnical Institutions 2013-2014

Student Cohort : 53,580

Institution Name	Institution(s) Code	A (Returning)	B (Continuing Into)	E (Continuing On)
Comprehensive Academic and Research	<u>CARI</u>	<u>1,078</u>	<u>1,356</u>	<u>850</u>
Athabasca University	AU	271	349	391
University of Alberta	UA	380	435	140
University of Calgary	UC	375	480	225
University of Lethbridge	UL	121	111	110
Baccalaureate and Applied Studies	<u>BASI</u>	<u>999</u>	<u>926</u>	<u>450</u>
Grant MacEwan University	GU	457	472	228
Mount Royal University	MU	544	454	222
<u>Polytechnical</u>	<u>POLY</u>	<u>6,027</u>	<u>24,797</u>	<u>26,122</u>
Northern Alberta Institute of Technology	NAIT	3,192	12,384	12,993
Southern Alberta Institute of Technology	SAIT	2,947	12,451	13,158
Comprehensive Community	<u>CCI</u>	<u>1,301</u>	<u>1,201</u>	<u>760</u>
Bow Valley College	VC	318	515	253
Grande Prairie Regional College	GP	79	76	76
Keyano College	КС	78	58	38
Lakeland College	LL	157	142	78
Lethbridge College	LC	104	54	40
Medicine Hat College	МН	58	54	28
NorQuest College	VE	196	120	68
Northern Lakes College	VS	37	21	22
Olds College	OC	57	27	50
Portage College	VB	80	37	5
Red Deer College	RD	187	112	115
Independent Academic	<u>IAI</u>	<u>101</u>	<u>60</u>	<u>33</u>
Ambrose University	CA	7	4	2
Canadian University College	CU	3	0	0
Concordia University College of Alberta	CC	49	35	17
King's University College, The	КК	14	10	5
St. Mary's University	SM	25	11	9
Taylor University College and Seminary	NB	4	0	0
Specialized Arts and Culture	<u>SAC</u>	<u>32</u>	<u>17</u>	<u>3</u>
Alberta College of Art and Design	AA	32	17	3
All Institutions	<u>ALL</u>	<u>8,427</u>	<u>27,615</u>	<u>27,731</u>

Notes:

1. Values listed in the above table represent the number of Unique Students at the level you are looking at, and therefore summing up corresponding columns may lead to an inflated value.

2. This report is sourced from LERS data, which contains enrolment data regarding all ministerially approved programs reported in LERS by publicly funded post-secondary institutions in Alberta's six sectors.

3. The University of Alberta assumed responsibility for Augustana University College on July 1, 2004. The tables in this document have included Augustana enrolments with the University of Alberta for 2004-05 and on.

4. In September 2009 the Lieutenant Governor in Council changed the name of Grant MacEwan College and Mount Royal College to Grant MacEwan University and Mount Royal University. For consistency purposes, values prior to September 2009 have been included with Grant MacEwan University and Mount Royal University, respectively, in the table above.

5. On May 3, 2007, Alliance University College and Canadian Nazarene University College merged to become Ambrose University. For consistency purposes, values prior to May 2007 have been included with Ambrose University in the table above. 6. As of June 30, 2009, Taylor University College and Seminary became Taylor College and Seminary and ceased offering undergraduate academic baccalaureate programs, meaning no enrolments will be reported as of 2009-10.