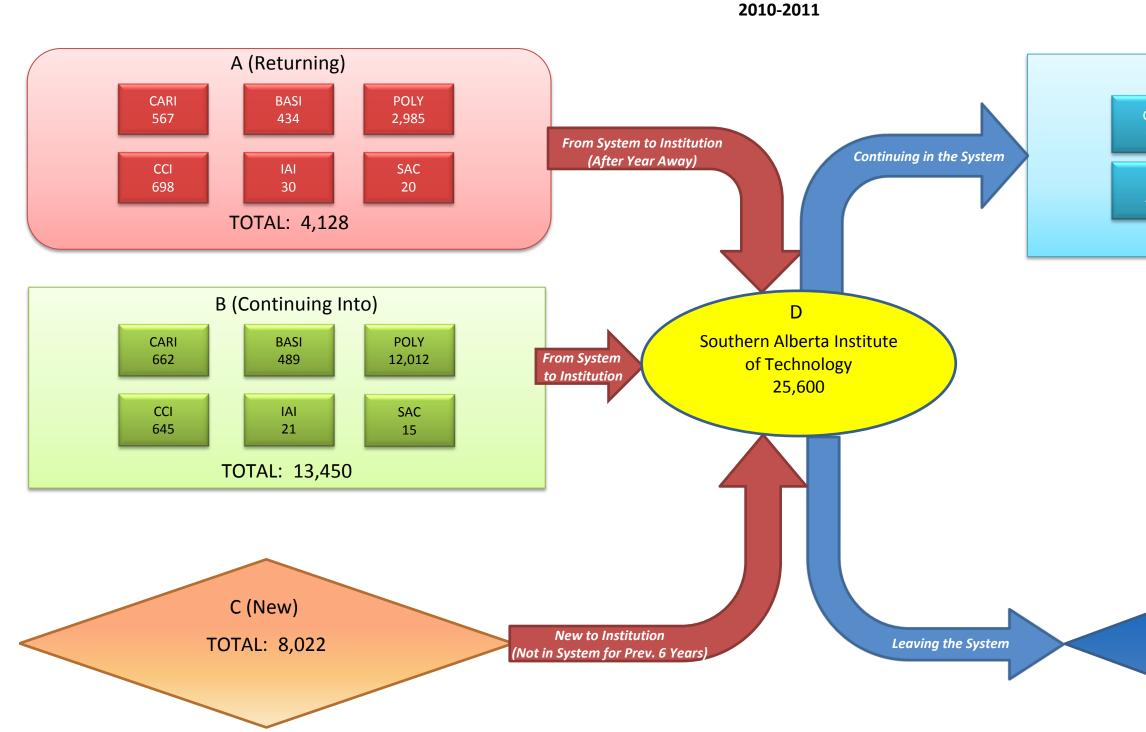
# **Institution Student Enrolment Flow**

This report provides the student enrolment data for public post-secondary institution(s) for a given academic year and student movement into, within and out of the institution(s).

Southern Alberta Institute of Technology



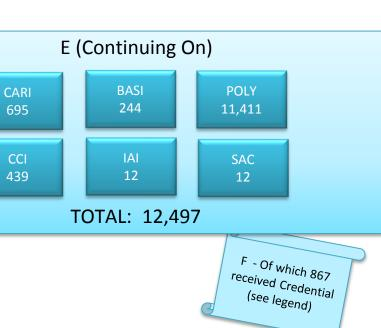
A (Returning)	Students that were not enrolled in 2009-10, but had an enrolment record at some point between 2004 - 2009
B (Continuing into)	Students that were enrolled in the system in 2009-10
C (New)	Students that had NO enrolment records in the previous 6 years (New to system)
D (Student Cohort)	Students enrolled full-time or part-time in the institution(s) in the cohort year (2010-2011)
E (Continuing On)	Students enrolled in an institution for the following year (2011-2012)
F	Students enrolled in an institution for the following year (2011-2012), and received a credential from Southern Alberta Institute of Technology in 2010-2011
G (Leaving)	Students NOT enrolled at an institution in the following year (2011-2012)
Н	Students NOT enrolled in an institution for the following year (2011-2012), but received a credential from Southern Alberta Institute of Technology in 2010-201

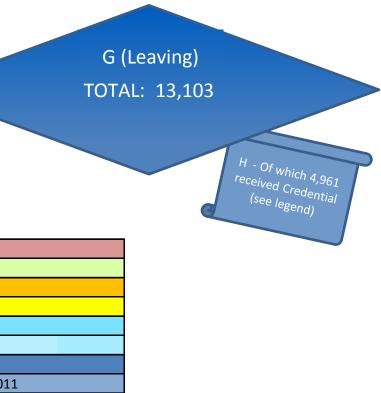
#### Notes:

1. Values listed in the above diagram represent the number of Unique Students at the level you are looking at; therefore, adding up sector numbers in each category may lead to an inflated value.

2. Please refer to the "Student Enrolment Flow by Post-Secondary Institution" tab for the complete names of each sector (i.e., CARI, BASI, etc.) and for the enrolment of individual post-secondary institutions that make up each sector.

3. For additional information about the diagram, please contact Eric Dohei at (780) 644-3185.





# **Institution Student Enrolment Flow - Breakdown**

This report provides the student enrolment data for public post-secondary institution(s) for a given academic year and student movement into, within and out of the institution(s).

### Southern Alberta Institute of Technology

2010-2011

### Student Cohort: 25,600

Institution Name	Institution(s) Code	A (Returning)	B (Continuing Into)	E (Continuing On)
Comprehensive Academic and Research	<u>CARI</u>	<u>567</u>	<u>662</u>	<u>695</u>
Athabasca University	AU	172	195	203
University of Alberta	UA	65	46	26
University of Calgary	UC	284	367	324
University of Lethbridge	UL	83	66	156
Baccalaureate and Applied Studies	<u>BASI</u>	<u>434</u>	<u>489</u>	<u>244</u>
Grant MacEwan University	GU	40	63	41
Mount Royal University	MU	395	426	203
Polytechnical	<u>POLY</u>	<u>2,985</u>	<u>12,012</u>	<u>11,411</u>
Northern Alberta Institute of Technology	NAIT	164	158	137
Southern Alberta Institute of Technology	SAIT	2,851	11,865	11,284
Comprehensive Community	<u>CCI</u>	<u>698</u>	<u>645</u>	<u>439</u>
Bow Valley College	VC	339	326	162
Grande Prairie Regional College	GP	18	21	11
Keyano College	КС	33	19	20
Lakeland College	LL	62	81	96
Lethbridge College	LC	68	45	42
Medicine Hat College	МН	56	31	17
NorQuest College	VE	22	17	14
Northern Lakes College	VS	9	9	6
Olds College	OC	29	11	21
Portage College	VB	11	6	7
Red Deer College	RD	86	89	51
Independent Academic	<u>IAI</u>	<u>30</u>	<u>21</u>	<u>12</u>
Ambrose University College	CA	4	6	2
Canadian University College	CU	1	0	0
Concordia University College of Alberta	CC	5	2	0
King's University College, The	КК	0	1	1
St. Mary's University College	SM	17	12	9
Taylor University College and Seminary	NB	3	0	0
Specialized Arts and Culture	<u>SAC</u>	<u>20</u>	<u>15</u>	<u>12</u>
Alberta College of Art and Design	AA	20	15	12
<u>All Institutions</u>	<u>ALL</u>	<u>4,128</u>	<u>13,450</u>	<u>12,497</u>

#### Notes:

1. Values listed in the above table represent the number of Unique Students at the level you are looking at, and therefore summing up corresponding columns may lead to an inflated value.

2. The University of Alberta assumed responsibility for Augustana University College on July 1, 2004. The tables in this document have included Augustana enrolments with the University of Alberta for 2004-05 and on. 3. In September 2009 the Lieutenant Governor in Council changed the name of Grant MacEwan College and Mount Royal College to Grant MacEwan University and Mount Royal University. For consistency purposes, values prior to September 2009 have been included with Grant MacEwan University and Mount Royal University, respectively, in the table above.

4. On May 3, 2007, Alliance University College and Canadian Nazarene University College merged to become Ambrose University College. For consistency purposes, values prior to May 2007 have been included with Ambrose University College in the table above.

5. As of June 30, 2009, Taylor University College and Seminary became Taylor College and Seminary and ceased offering undergraduate academic baccalaureate programs, meaning no enrolments will be reported as of 2009-10.