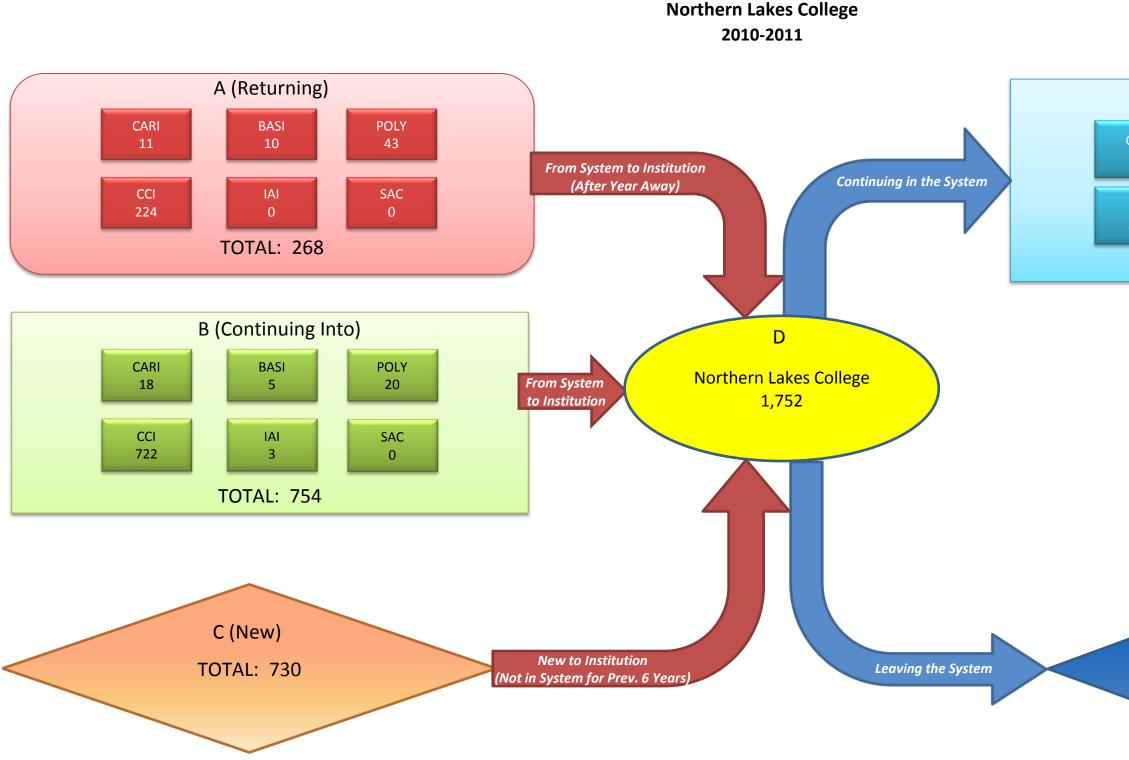
## **Institution Student Enrolment Flow**

This report provides the student enrolment data for public post-secondary institution(s) for a given academic year and student movement into, within and out of the institution(s).



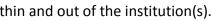
A (Returning)	Students that were not enrolled in 2009-10, but had an enrolment record at some point between 2004 - 2009
B (Continuing into)	Students that were enrolled in the system in 2009-10
C (New)	Students that had NO enrolment records in the previous 6 years (New to system)
D (Student Cohort)	Students enrolled full-time or part-time in the institution(s) in the cohort year (2010-2011)
E (Continuing On)	Students enrolled in an institution for the following year (2011-2012)
F	Students enrolled in an institution for the following year (2011-2012), and received a credential from Northern Lakes College in 2010-2011
G (Leaving)	Students NOT enrolled at an institution in the following year (2011-2012)
Н	Students NOT enrolled in an institution for the following year (2011-2012), but received a credential from Northern Lakes College in 2010-2011

## Notes:

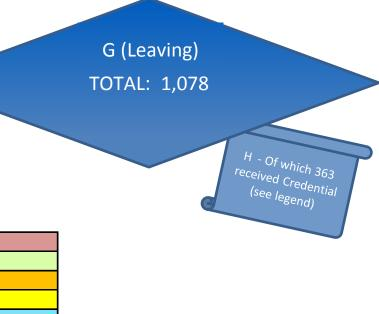
1. Values listed in the above diagram represent the number of Unique Students at the level you are looking at; therefore, adding up sector numbers in each category may lead to an inflated value.

2. Please refer to the "Student Enrolment Flow by Post-Secondary Institution" tab for the complete names of each sector (i.e., CARI, BASI, etc.) and for the enrolment of individual post-secondary institutions that make up each sector.

3. For additional information about the diagram, please contact Eric Dohei at (780) 644-3185.







## **Institution Student Enrolment Flow - Breakdown**

This report provides the student enrolment data for public post-secondary institution(s) for a given academic year and student movement into, within and out of the institution(s).

Northern Lakes College

2010-2011

Student Cohort: 1,752

Institution Name	Institution(s) Code	A (Returning)	B (Continuing Into)	E (Continuing On)
Comprehensive Academic and Research	<u>CARI</u>	<u>11</u>	<u>18</u>	<u>92</u>
Athabasca University	AU	7	15	29
University of Alberta	UA	2	4	62
University of Calgary	UC	2	0	4
University of Lethbridge	UL	0	0	0
Baccalaureate and Applied Studies	<u>BASI</u>	<u>10</u>	<u>5</u>	<u>4</u>
Grant MacEwan University	GU	8	5	4
Mount Royal University	MU	2	0	0
Polytechnical	<u>POLY</u>	<u>43</u>	<u>20</u>	<u>14</u>
Northern Alberta Institute of Technology	NAIT	36	16	11
Southern Alberta Institute of Technology	SAIT	7	4	3
Comprehensive Community	<u>CCI</u>	<u>224</u>	<u>722</u>	<u>586</u>
Bow Valley College	VC	4	11	3
Grande Prairie Regional College	GP	23	34	12
Keyano College	КС	7	0	1
Lakeland College	LL	6	8	6
Lethbridge College	LC	3	0	2
Medicine Hat College	МН	1	1	0
NorQuest College	VE	13	21	13
Northern Lakes College	VS	170	672	554
Olds College	OC	0	0	0
Portage College	VB	17	13	16
Red Deer College	RD	6	2	3
Independent Academic	<u>IAI</u>	<u>0</u>	<u>3</u>	<u>0</u>
Ambrose University College	СА	0	0	0
Canadian University College	CU	0	0	0
Concordia University College of Alberta	СС	0	3	0
King's University College, The	КК	0	0	0
St. Mary's University College	SM	0	0	0
Taylor University College and Seminary	NB	0	0	0
Specialized Arts and Culture	<u>SAC</u>	<u>0</u>	<u>o</u>	<u>0</u>
Alberta College of Art and Design	AA	0	0	0
<u>All Institutions</u>	<u>ALL</u>	<u>268</u>	<u>754</u>	<u>674</u>

## Notes:

1. Values listed in the above table represent the number of Unique Students at the level you are looking at, and therefore summing up corresponding columns may lead to an inflated value.

2. The University of Alberta assumed responsibility for Augustana University College on July 1, 2004. The tables in this document have included Augustana enrolments with the University of Alberta for 2004-05 and on. 3. In September 2009 the Lieutenant Governor in Council changed the name of Grant MacEwan College and Mount Royal College to Grant MacEwan University and Mount Royal University. For consistency purposes, values prior to September 2009 have been included with Grant MacEwan University and Mount Royal University, respectively, in the table above.

4. On May 3, 2007, Alliance University College and Canadian Nazarene University College merged to become Ambrose University College. For consistency purposes, values prior to May 2007 have been included with Ambrose University College in the table above.

5. As of June 30, 2009, Taylor University College and Seminary became Taylor College and Seminary and ceased offering undergraduate academic baccalaureate programs, meaning no enrolments will be reported as of 2009-10.